

















Elevation may differ from actual model or by community. Please speak to Sales Representative for details.

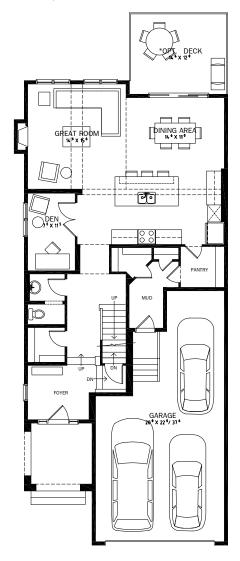


COASTAL



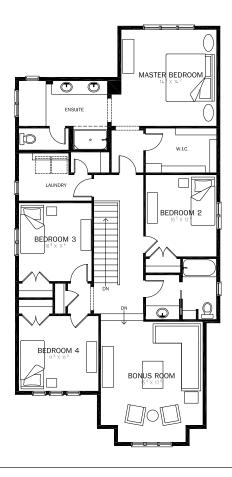
## **MAIN LEVEL**

1229 SQ FT



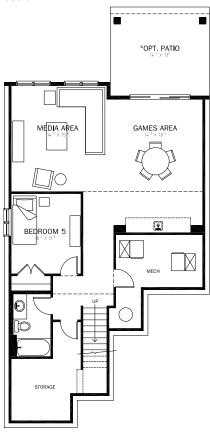
## **UPPER LEVEL**

1594 SQ FT



## **OPT. LOWER LEVEL**

835 SQ FT



Plans published by Calbridge Homes. Prices, elevations, floor and are subject to change without notice. All rights reserved, including the right of reproduction in whole or part. EO&E. Revised June 2020.

